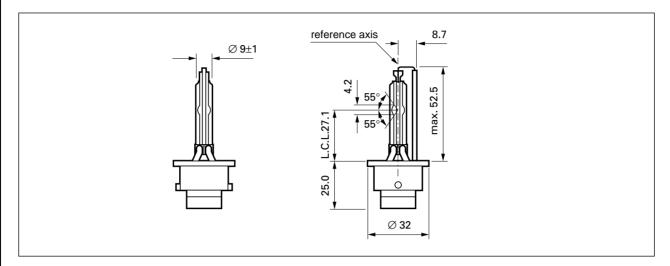
© N.V. PHILIPS Electronics
All rights are reserved. Reproduction in whole or in part is prohibited without the written consent of the copyright owner.

Business Center
Automotive
Aachen

Product Information Sheet for Micro Power Xenon Light D2S

No. 1000 - 1	
1996-09-01	NEW
1996-03-01	OLD



Applications

- projection headlights
- working lights
- rally lights
- optional lighting
- portable lighting

Technical data	R99	
Testpower at	35W	±0.3W
Voltage	85V	± 17V
Luminous flux	3200 lm	±450 lm
Lumen maintenance	1500 h	75%
Colour x	0.380	±0.025
Colour y	0.390	±0.015
Colour temp.	4100 k	

• Starting characteristics

Starting voltage, max.*	23 kV
Starting current, max.	2.6 A
Wattage, max.	75.0 W
Run-up time, max.*	1.3 s

• Service life*

	Min	Тур.
Tc>	2500	3000
B3>	1000	1300

^{*}Depending on ballast system applied

• Temperatures

Temperature at pinch, max.:	350 °C
Temperature at protective bulb:	700 °C
Temperature at lamp base, max.:	240 °C

Micro Power Light 85V 35W

Cap: P32d-2 1)

Type: 85122

ECE R99

Code No. 9285 013 29400

D2S

Made in Germany/Aachen

¹⁾ according to IEC 61-1 sheet 7004-111-1

© Property of Business	Centre A	Automotive .	Aachen-	Germany
MPDL / PS 1000-1				

© N.V. PHILIPS Electronics All rights are reserved. Reproduction in whole or in part is prohibited without the written consent of the copyright owner.

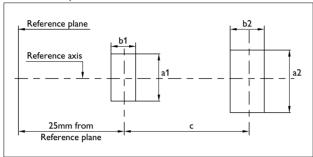
Business Center Automotive Aachen

Product Information Sheet for Micro Power Xenon Light D2S

No. 1000 - 1	
1996-09-01	NEW
1996-03-01	OLD

Geometric specifications

1. Electrode position



This test is used to determine whether the electrodes are correctly positioned relative to the reference axis and the reference plane.

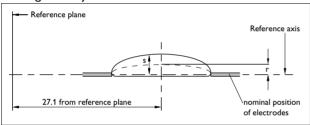
Measuring direction: light source side and top view

Dimensions in mm	Production light sources
a1	d + 0.2
a2	d + 0.5
Ь1	0.3
b2	0.6
С	4.2

d=diameter of the electrode < 0.3

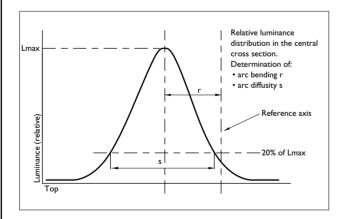
The top of the electrode nearest to the reference plane shall be positioned in the area defined by a1 and b1. The top of the electrode furthest from the reference plane shall be positioned in the area defined by a2 and b2.

2. Arc geometry



Dimensions in mm	Production light sources
bending	0.50 ± 0.40
arc diffusion	1.10 ± 0.40

Refering to base reference plane



Vertical Luminance cross-section at centre of the arc: measured at 27.1mm from reference plane

© N.V. PHILPS Electronics
All rights are reserved. Reproduction in whole or in part is prohibited without the written consent of the copyright owner.

Business Center Automotive Aachen

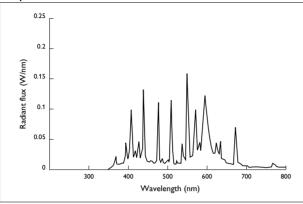
Product Information Sheet for Micro Power Xenon Light D2S

No. 1000 - 1	
1996-09-01	NEW
1996-03-01	OLD

Тур.

Photometric specifications

1. Spectral radiant flux



Emitted radiation: > 250 nm Nature of radiation: CIE values

Damage factor:

 UVA (315...400 nm):
 1.0VV
 Typ.

 UVB (280...315 nm):
 0.03VV
 Typ.

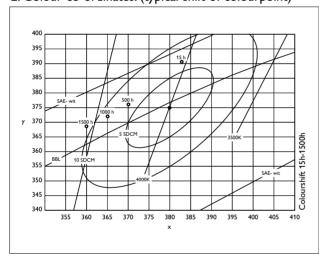
 UVC (250...280 nm):
 0.015W
 Typ.

 PET:
 1.5h/klx
 Typ.

Bulb should only be used & operated in a closed reflector.

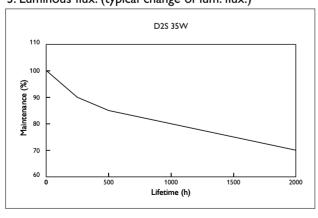
0.50

2. Colour co-ordinates. (typical shift of colourpoint)



CIE colour coordinates for white-recognition SDCM = Standard Deviation Colour Matching

3. Luminous flux. (typical change of lum. flux.)



Lumen maintenance for 1500h M = 75% Typ.

©	Property of Business Centre Automotive Aachen-Germany
	MPDI / PS 1000-1

Business Center Automotive Aachen

Product Information Sheet for Micro Power Xenon Light D2S

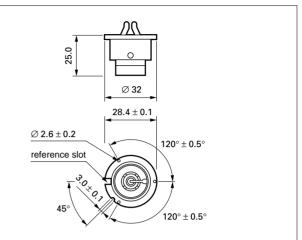
No. 1000 - 1	
1996-09-01	NEW
1996-03-01	OLD

Bulb markings:

- Brand name: PHILIPS
- ANSI number : ---
- ECE Identifer: D2S
- Philips' Part Number: 85122
- E1 03V ECE approval

Other Information

- A. Bulb drawing and main dimensions. See sheet D2S -1
- B. The D2S replaceable light source will be specified in ECE Regulation No. 99.
- Latest available document: TRANS/WP.29/R99 C.The base P32d-2 is specified in IEC Standard 61.
- Latest available document; IEC 34B/584/FDIS



Safety and pollution control

Personal safety

The micro high-pressure burner emits fewer UV rays when equipped with a protective UV filtering bulb. Always adhere to instructions concerning personal safety.

When adjusting the bulb and the case of direct eye contact with the open bulb, always wear safety UV glasses.

Avoid direct contact with bare hands. Wear protective gloves.

Also wear safety glasses and gloves when working with bulb when switched off or in non-luminous state. Pressures inside lamp

In cold state approx.: 7 bar In hot state approx.: 100 bar

Parts of the body exposed to direct light from the bulb for long periods of time should be covered.

Discharge bulbs for Headlights

The following safety instructions should be observed. Only hold the bulb by the base.

The bulb is manufactured from high-quality quartz and is under high pressure. Damage, soiling and fingerprints should be avoided and, if necessary, removed with alcohol before the bulb is switched on. When handling the bulb the necassary safety precautions should always be taken on account of the high pressure (i.e. wear gloves and safety glasses and use the bulb in a closed headlight etc.).

The bulb may only be operated with a suitable ballast which produces very high voltages on switching on and during operation *(Caution!)*. Contact with bulb and wires should therefore be avoided and a safe distance of at least 30mm should be maintained.

When it is switched on, the bulb produces a certain amount of UV radiation.

In order to avoid any impairment of health (sunburn and conjunctivitis) the bulb should only be used in closed headlights with the appropriate UV-absorbing front glass. Due to the risk of burning, the bulb should be left to cool down for three minutes after switching off before touching.

For safety reasons the bulb should only be fitted by a specialist.

Due to the use of mercury and various salts, the bulb should be treated as special waste when discarded.

Environmental protection

Do not mechanically damage defective bulbs. Defective bulbs should be disposed of as special waste.

Note:

D2S bulb should be used only in combination with ballast and starter complying with automotive specifications.

All specifications are given according to the actual ballast specification.